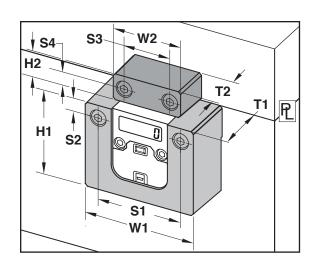
INSULATOR BLOCKS

EXTERNAL MOUNT





Application Guidelines:

- Maximum temperature: 180°C/360°F.
- Installation can be on the cavity or core half of the tool. For use with CVe Live, mount to the stationary half for optimum cable routing.
- The Inch or Metric Insulator Block accepts the screws from the square CounterView sold on page F-8 or the CVe Monitor sold on page F-1.

M Durethan

CATALOG NUMBER	DESCRIPTION	ні	WI	TI	SI	s2	Н2	w2	Т2	s 3	S4
CV-BLK	Inch version with screws: (2) 1/4-20 x 1-1/8 (Actuator) (2) 1/4-20 x 1-1/2 (Block)	2.37	3.00	1.37	2.250	.500	.75	2.00	1.00	1.000	.375
CVMM-BLK	Metric version with screws: (2) M6-1.0 x 30 (Actuator) (2) M6-1.0 x 40 (Block)	58.5	78	35	58	13	20	47	25	23	10

INSULATOR BLOCK

R-SERIES COUNTERVIEW ATTACHMENT BLOCK

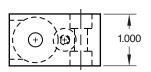


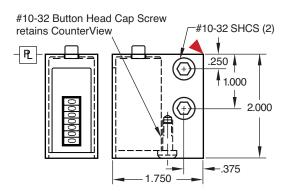


CATALOG NUMBER	DESCRIPTION					
CVRA-100	CounterView Attachment Block Set					
	CAD insertion point					

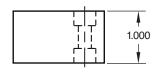
The CV Attachment Block set includes both blocks and mounting screws. R-SeriesCounterViews are sold separately on page F-9.

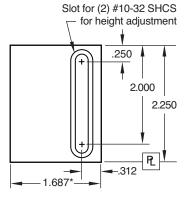
CounterView Block





Actuation Block





Note: The width of the Actuation Block is smaller by 1/16" to allow for clearance if the CounterView Block is recessed into the mold.

